	=
	=
	h
	Ë
	ᆕ
	H
	ж
	C.
	1
	K
	ж
	0.7
G	-
	Ē
	E
	⊏
Ŀ	
	25
	2
G	_
	F
	F
	Ξ
	H
	1
	-
	m
	0.7
Ľ	_
	Ξ
	\in
	9
	5
	2
	necl
	med
	med
	mmed
	mmed
	med
	mmed
	mmed
	frimmed
	mmed
	n frimmed c
	n frimmed c
	zin frimmed o
	on trimmed o
	on trimmed o
	rom frimmed o
	iarom frimmed d
	nargin frimmed o
	margin frimmed o
	nargin frimmed o
	margin frimmed o
	. — maroni frimmed (
	margin frimmed o
	. — maroni frimmed (
	ne — margin frimmed o
	one — margin frimmed o
	ne — margin frimmed o
	zone — margin frimmed o
	one — margin frimmed o
	. zone — marøm frimmed o
	ar zone — margin frimmed o
	ar zone — margin frimmed o
	sar zone — margin frimmed o
	ar zone — margin frimmed o

LUI								School code
Schoo	ol nam	e						
Given	name	e/s						Attach your
Famil	y nam	e						barcode ID label here
Exte	rnal	asse	ssme	ent 20)24			Book of books used
								Question and response book

Visual Art

Time allowed

- Planning time 20 minutes
- Working time 120 minutes

General instructions

- Answer the question in this question and response book.
- Write using black or blue pen.
- Respond in paragraphs consisting of full sentences.
- Planning paper will not be marked.

Section 1 (45 marks)

- 1 extended response question
- Respond in 800–1000 words

DO NOT WRITE ON THIS PAGE THIS PAGE WILL NOT BE MARKED

Section 1

Instructions

- Select **one** of the questions on the next page.
- Select **two** stimulus from the stimulus book.
- Indicate the question and stimulus you have selected by filling in the bubbles on the next page completely.
- If you change your mind or make a mistake, draw a cross through the bubble you wish to change and fill in the new bubble completely.

Example:



• Cancel any incorrect response by drawing a line through your work. If you do not do this, your original response will be marked.

DO NOT WRITE ON THIS PAGE

THIS PAGE WILL NOT BE MARKED

Fill in the bubble to indicate the question you have selected.

Question 1 O Question 2 O

AND

Fill in the bubbles to indicate the **two** stimulus you have selected.

Stimulus 1	Stimulus 2	Stimulus 3	Stimulus 4	Stimulus 5
	\circ	\bigcirc	\circ	\circ

The artworks in the stimulus book are connected by the artists' use of appropriation.

In Visual Art, appropriation is the use of pre-existing items or images with little or no alteration. To appropriate means to reference ideas from other times or places by adopting, borrowing, reusing or sampling either parts of an original source artwork or the entire artwork.


QUESTION 1


Evaluate how artists appropriate artworks from other times or places to communicate contemporary ideas. Justify your viewpoint by comparing two contemporary artworks from the stimulus book. You may refer to the source artworks/imagery to support your viewpoint if required.


OR


QUESTION 2


Evaluate how an audience's prior knowledge of source artworks or referenced imagery, culture or history influences the interpretation of contemporary artworks that use appropriation. Justify your viewpoint by comparing two contemporary artworks from the stimulus book. You may refer to the source artworks/imagery to support your viewpoint if required.



















© State of Queensland (QCAA) 2024

Licence: https://creativecommons.org/licenses/by/4.0 | Copyright notice: www.qcaa.qld.edu.au/copyright — lists the full terms and conditions, which specify certain exceptions to the licence. | Attribution: © State of Queensland (QCAA) 2024