	F
	23
	-
	(-
	O
	H
	6
	K
	65
C	Ξ
	_
	E
	⊏
	=
	(TF
۴	_
	Е
	F
	Ε
	H
	1
	-
	×
	107
e	
	-
	\in
	5
	2
	necl
	med
	necl
	mmed
	ımmed
	rimmed
	ımmed
	Trimmed (
	rimmed
	n frimmed o
	an frimmed o
	n frimmed o
	on trimmed o
	argin frimmed o
	larom frimmed o
	argin frimmed o
	margin frimmed o
	larom frimmed o
	margin frimmed o
	margin frimmed o
	margin frimmed o
	. — maroni frimmed (
	margin frimmed o
	ne — margin frimmed o
	ne — margin frimmed o
	ne — margin frimmed o
	zone — marøm frimmed o
	ne — margin frimmed o
	ir zone — margin frimmed o
	ir zone — margin frimmed o
	r zone — margin frimmed o
	ar zone — margin frimmed o

LUI								School code				
Schoo	ol nam	ie										
Given	name	e/s							Attacl	-		
Famil	y nam	ne						bard	ode ID	label	here	
Exte	rnal	asse	ssme	nt 20)23			Book	of		books	s used
								Question a	nd re	spon	se bo	ook

Music Extension

Time allowed

- Planning time 20 minutes
- Working time 120 minutes

General instructions

- Answer the question in this question and response book.
- Write using black or blue pen.
- Respond in paragraphs consisting of full sentences.
- Planning paper will not be marked.

Section 1 (49 marks)

- 1 extended response question
- Respond in 800–1000 words


DO NOT WRITE ON THIS PAGE THIS PAGE WILL NOT BE MARKED

Section 1

Instructions

- Play and/or read Stimulus 1, 2 and 3. You may play the stimulus as often as required.
- Select **one** of the questions on the next page.
- Indicate the question you have selected by filling in the bubble on the next page completely.
- Select **one key moment** from each stimulus. A key moment could be a number of bars.
- Write the bar numbers or time code for each key moment in the space provided on the next page.
- If you change your mind or make a mistake, draw a cross through the bubble you wish to change and fill in the new bubble completely.

Example:



- When providing examples to justify your judgments, you must refer to
 - the score using bar numbers

and/or

- the audio using minutes and seconds.
- Cancel any incorrect response by drawing a line through your work. If you do not do this, your original response will be marked.

DO NOT WRITE ON THIS PAGE

THIS PAGE WILL NOT BE MARKED

QUESTION 1


Examine and evaluate **one key moment** from each version of *True Colors* (Stimulus 1, 2 and 3) to show how the idea of **empowerment** is conveyed through the manipulation of multiple music elements and concepts. Justify your judgments by providing examples from each stimulus for each key moment.

OR


QUESTION 2


Examine and evaluate **one key moment** from each version of *True Colors* (Stimulus 1, 2 and 3) to show how the manipulation of multiple music elements and concepts communicates the concept of **being yourself**. Justify your judgments by providing examples from each stimulus for each key moment.



















© State of Queensland (QCAA) 2023

 $\label{licence:https://creativecommons.org/licenses/by/4.0 | Copyright notice: www.qcaa.qld.edu.au/copyright — lists the full terms and conditions, which specify certain exceptions to the licence. | Attribution: © State of Queensland (QCAA) 2023 |$